# **FUND FACTSHEET**

# EDENTREE RESPONSIBLE AND SUSTAINABLE GLOBAL **EQUITY FUND** SHARE CLASS B



November 2024

# **Fund Manager**

Manager Name:	David Osfield	
Start Date:	15/08/2016	
Manager Name:	Thomas Fitzgerald	
Start Date:	01/08/2018	

#### **Price Information**

Single price:	377.40p (as at 30/11/2024)
Currency:	GBP
Pricing:	Daily
Historic Yield*:	1.59%

#### **Fund Facts**

Fund Size:	£288.32m
Investment Association Sector:	IA Global
Index**:	MSCI ACWI GBP Net TR
Asset Class:	Equity
Fund Launch Date:	13/09/1999
Share Class Inception Date:	13/09/1999
Domicile:	United Kingdom
ISA:	Eligible
No. of Holdings:	61

#### **Identifiers**

ISIN:	GB0008449075	
SEDOL:	0844907	

### **Dividends** Fre Dividend

Date:	01/01, 01/07
Dividend Pay Date:	28/02, 31/08

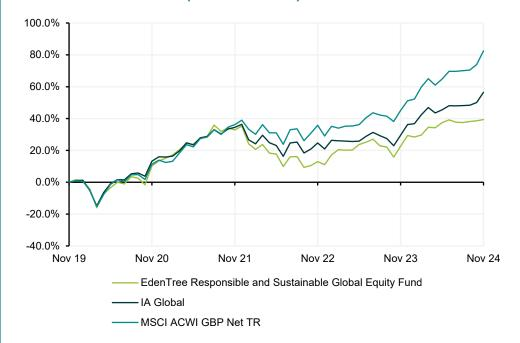
# **Charges**

AMC:	0.75%
Ongoing Charge:	0.85%
Initial Charge:	0.00%

#### **Investment Objective**

To achieve long-term capital growth over five years or more with an income through a diversified portfolio of international (including the UK) companies. The EdenTree Responsible and Sustainable Global Equity Fund seeks to invest in a portfolio of companies which make a positive contribution to society and the environment through sustainable and socially responsible practices.

### **Cumulative Performance (as at 30/11/2024)**



## **Cumulative Performance (as at 30/11/2024)**

	1m	3m	6m	1y	3у	5y	10y
Fund	0.56%	1.34%	1.42%	13.66%	4.88%	39.33%	98.08%
IA Sector	4.28%	5.60%	7.58%	20.83%	16.36%	56.48%	155.85%
Index	4.93%	7.29%	10.71%	25.80%	33.99%	82.47%	225.00%

#### Discrete Annual Performance (as at 31/12/2023)

	2023	2022	2021	2020	2019
Fund	16.45%	-17.91%	19.29%	11.60%	19.10%
IA Sector	12.67%	-11.34%	17.57%	14.81%	22.01%
Index	17.18%	-7.15%	22.07%	12.74%	22.81%

Fund, Index and Sector performance reported in GBP. Fund performance calculated on a net total return NAV to NAV basis with net income reinvested into the Fund. Prior to 01/01/2024 the index was the 'FTSE World Total Return GBP'.

Source: © 2024 Morningstar. All Rights Reserved. The information, data, analyses and opinions ("Information") contained herein: (1) include the proprietary information of Morningstar and its content providers; (2) may not be copied or redistributed except as specifically authorised; (3) do not constitute investment advice; (4) are provided solely for informational purposes; (5) are not warranted to be complete, accurate or timely; and (6) may be drawn from data published on various dates. Morningstar is not responsible for any trading decisions, damages or other losses related to the Information or its use.



#### **Top Holdings**

Name	
MICROSOFT CORP	5.60%
ALPHABET INC-A	5.09%
TSMC	2.91%
VEOLIA ENVIRONNE	2.37%
MEDTRONIC PLC	2.36%
PRYSMIAN SPA	2.27%
CLEANAWAY WASTE	2.26%
SPOTIFY TECHNOLO	2.21%
SSE PLC	2.16%
ASTRAZENECA PLC	2.15%

### **Ratings and Awards**

FE fundinfo Crown Rating



Rayner Spencer Mills Rating



Rayner Spencer Mills Responsible Rating



#### **Contact Information**

EdenTree Investment Management Sunderland, SR43 4AU

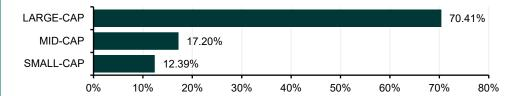
Investment Professionals | 0800 011 3821, or clientservice@edentreeim.com
Private Individuals | 0800 358 3010
www.edentreeim.com

From 1 January 2021 the EdenTree Amity International Fund became the EdenTree Responsible and Sustainable Global Equity Fund


Past performance should not be seen as a guide to future performance. The value of an investment and the income from it can fall as well as rise as a result of market and currency fluctuations, you may not get back the amount originally invested. This factsheet should not be interpreted as financial advice. If you are unsure which investment is most suited for you, the advice of a qualified financial adviser should be sought.

EdenTree Investment Management Limited (EdenTree) Reg. No. 2519319. Registered in England at Benefact House, 2000, Pioneer Avenue, Gloucester Business Park, Brockworth, Gloucester, GL3 4AW, United Kingdom. EdenTree is authorised and regulated by the Financial Conduct Authority and is a member of the Investment Association. Firm Reference Number 527473.

### **Capitalisation of Equity Assets**



#### Sector Breakdown

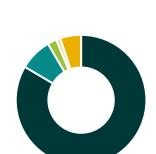


## **Region Breakdown**





Overseas Equities UK Equities UK Infrastructure Overseas Infrastructure	83.51% 8.03% 2.25% 1.03%
Cash	5.18%



Yield figures are as at 30/11/2024. Rounding may cause small differences in percentages included in this document.

<sup>\*</sup>Past 12 months' distributions as a % of midshare price, excluding preliminary charge.

<sup>\*\*</sup>We compare the fund's performance to the MSCI ACWI GBP Net TR Index, however the portfolio manager is not bound or influenced by the index when making investment decisions.